

MORNING CONSULT





NON-COLLEGE PATHWAYS

Polling Presentation

SEPTEMBER 2022

© 2022 Morning Consult, All Rights Reserved.



ABOUT US

Morning Consult is a global data intelligence company delivering insights on what people think in real time. By surveying tens of thousands across the globe every day, Morning Consult is unmatched in scale and speed: It determines the true measure of what people think and how their decisions impact business, politics and the economy.

Industry leaders rely on Morning Consult's proprietary technology and analysis for real-time intelligence to transform information into a competitive advantage.



TABLE OF CONTENTS

| 4 |
|----|
| |
| 20 |
| |
| 24 |
| |
| 25 |
| |
| 38 |
| |

EXECUTIVE SUMMARY





KEY POINTS

- Four-in-five students (82%) have begun exploring post-high school career paths.
 - In open-ended responses, students who *have begun* career planning have been most motivated to do so by financial prospects, their parents/teachers, future goals, and anxiety.
 - Students who *haven't begun* career planning would be most motivated to start by financial prospects, more adult guidance, high school classes like CTE, and discovering their passions.
- Non-college-bound students are less likely overall than college-bound students to say they are hopeful, motivated, excited, and confident about exploring their future careers.
- Over four-in-five college-bound students (89%) and non-college-bound students (84%) agree they would like more career exploration opportunities in high school.
- The most important aspects of a future career to students are doing something they're passionate about (92%), salary (91%), work-life balance (90%), and work environment/setting (88%).
- All students, including those who have begun career planning and those who haven't started, say they prefer to receive information from *parents*, *teachers*, and *friends*.
 - The most preferable information channels for students (including those who have begun career planning and those who haven't started) are *YouTube*, web search, and social media.
- Non-college-bound students are unlikely to say they are very strongly considering any post-grad path, with the largest share saying a full-time job (26%).
- A third of non-college-bound students say their school *offers* CTE courses (34%), and among those students, 51% have *taken* CTE courses.

Students who have already begun exploring their career paths cite *financial prospects*, their *parents/teachers*, *future goals*, and *anxiety* as the strongest motivators for their exploration.

What motivates you to explore possible career paths while in high school? [OPEN-END]

AMONG STUDENTS WHO HAVE EXPLORED CAREER PATHS A LOT/SOME [N=994]

FINANCIAL PROSPECTS PARENTS/TEACHERS **FUTURE GOALS** ANXIETY "My future, what might "I would like to have a "My teachers and interest me, or what "Fear of failure" parents motivate me" college I think will fit me financially stable future" best" "My parents motivate me "I think it is interesting to "I'm scared if I don't "Money and stability providing for loved ones to find a career that I am see all the possibilities of know what I want to do and have a comfortable happy with but also that what I could do with my in time I'll never get a chance to do it" lifestyle in the future" will make me money" career" "I want to be very successful and I worry if "Making my parents "So I can set my sights "I want to be able to on a goal and plan for I don't figure out how to proud of achieving what provide for myself" they didn't" the future" do that now I won't achieve my goal"

Students who have not yet explored their career paths are most likely to be motivated to do so by financial prospects, more adult guidance, high school classes like CTE, and discovering their passions.

66

What would motivate you to take career exploration steps while in high school? [OPEN-END]

AMONG STUDENTS WHO HAVE EXPLORED CAREER PATHS NOT MUCH/NOT AT ALL [N=213]

FINANCIAL PROSPECTS

"Looking up different careers and the money you get"

MORE ADULT GUIDANCE

"Help from school counselors exploring my passions and taking a test to see what careers suit me" HIGH SCHOOL CLASSES

"High school classes associated with future careers"

DISCOVERING PASSIONS

"Finding hobbies that I can hold on to and make a career out of"

"Scholarships and help with money in general"

""An adult figure to help us follow through steps to give us advice" "Classes that help you better explore all the possible options you have after high school"

"Internships, clubs, and extracurriculars"

"Money and the comfort of being financially stable" "Getting proper help from guidance counselors and adults who already know about the process" "In a class about it I'd be forced to think about it and probably end up researching on my own time"

"If the career paths is one of my interests"



Non-college-bound students are less likely than college-bound students to say they are *hopeful*, *motivated*, *excited*, and *confident* about exploring their future careers.

Which of the following words or phrases most closely describe how you feel about exploring your future career? Please select all that apply. **Total % Selected**

| | | Students | College | Non-college |
|-------------------|-------------|----------|---------|-------------|
| SbL | Hopeful | 48% | 52% | 44% |
| feelings | Motivated | 44% | 49% | 38% |
| Positive | Excited | 44% | 52% | 36% |
| Pos | Confident | 29% | 35% | 23% |
| | | | | |
| sbu | Anxious | 46% | 48% | 45% |
| Negative feelings | Overwhelmed | 40% | 38% | 41% |
| | Depressed | 7% | 5% | 9% |
| | Pessimistic | 5% | 4% | 6% |

College- and noncollege-bound students are about equally likely to say they are anxious and overwhelmed about exploring their future careers.

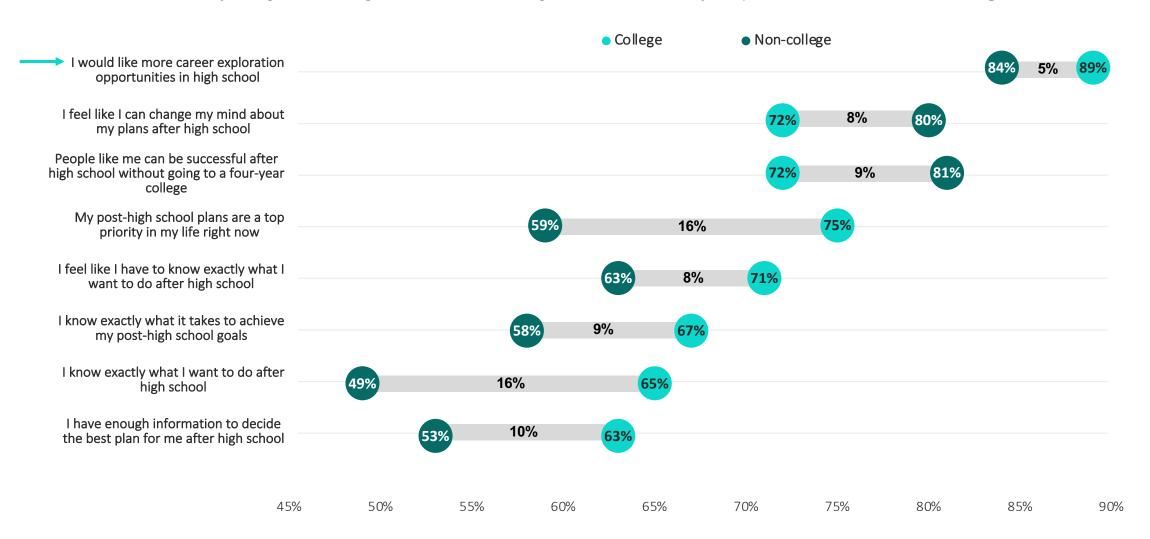
11th/12th graders are more likely than 9th/10th graders to feel *hopeful*, *excited*, *anxious*, and *overwhelmed* about exploring their future careers.

Which of the following words or phrases most closely describe how you feel about exploring your future career? Please select all that apply. **Total % Selected**

| | | Students | 9th/10th Graders | 11th/12th Graders |
|-------------------|-------------|----------|------------------|-------------------|
| S | Hopeful | 48% | 46% | 50% |
| Positive feelings | Motivated | 44% | 43% | 44% |
| sitive | Excited | 44% | 42% | 46% |
| Pos | Confident | 29% | 29% | 29% |
| | | | | |
| ngs | Anxious | 46% | 42% | 50% |
| e feeli | Overwhelmed | 40% | 36% | 43% |
| Negative feelings | Depressed | 7% | 5% | 8% |
| | Pessimistic | 5% | 4% | 5% |

Over four-in-five college-bound students (89%) and non-college-bound students (84%) *agree* they would *like more career exploration opportunities in high school*.

How much do you agree or disagree with the following statements about your plans after school? % Total Agree



45%

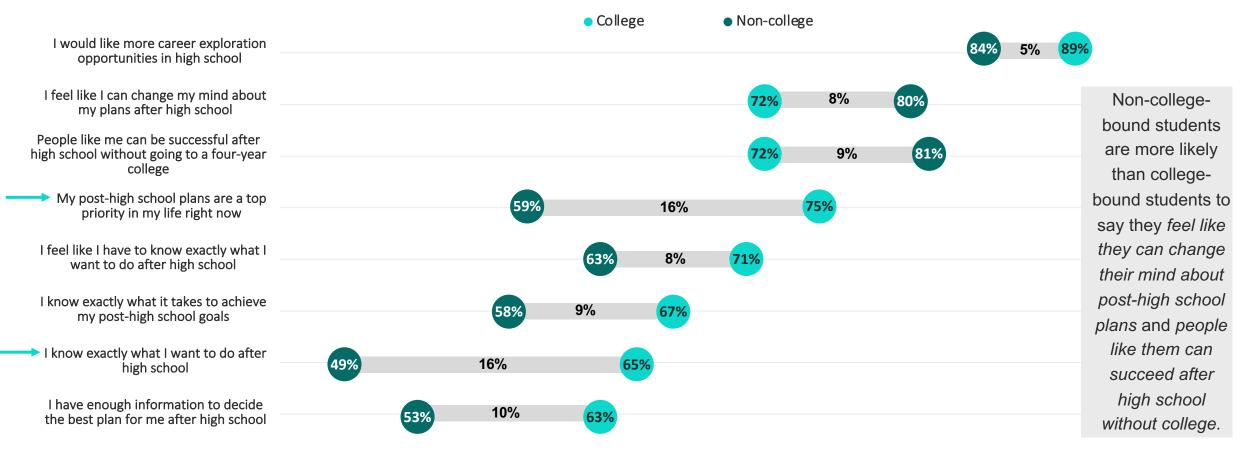
50%

55%

60%

Non-college-bound students are less likely than college-bound students to agree with a majority of the tested statements on post-high school plans. This gap is widest on post-high school plans being a *top* priority right now and knowing exactly what they want to do post-high school.

How much do you agree or disagree with the following statements about your plans after school? % Total Agree



65%

70%

75%

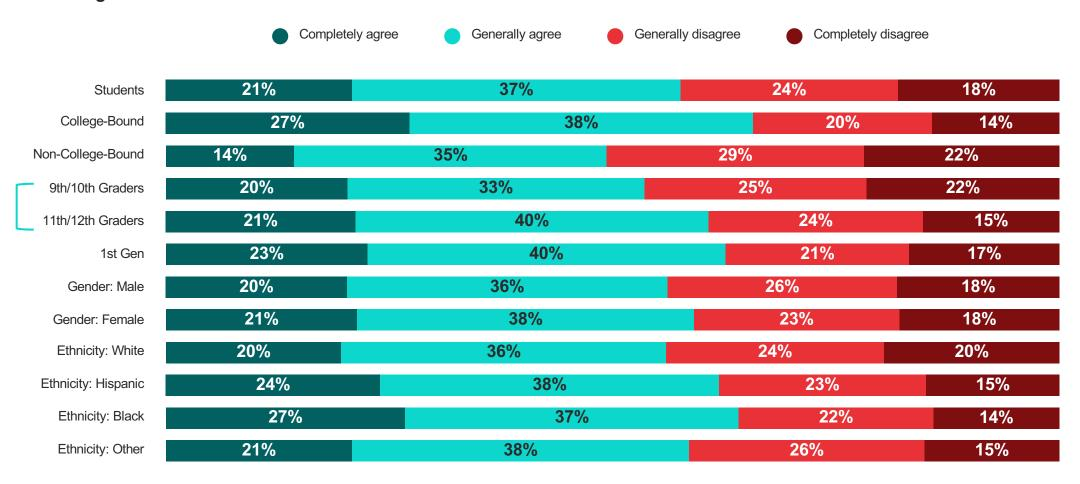
80%

85%

90%

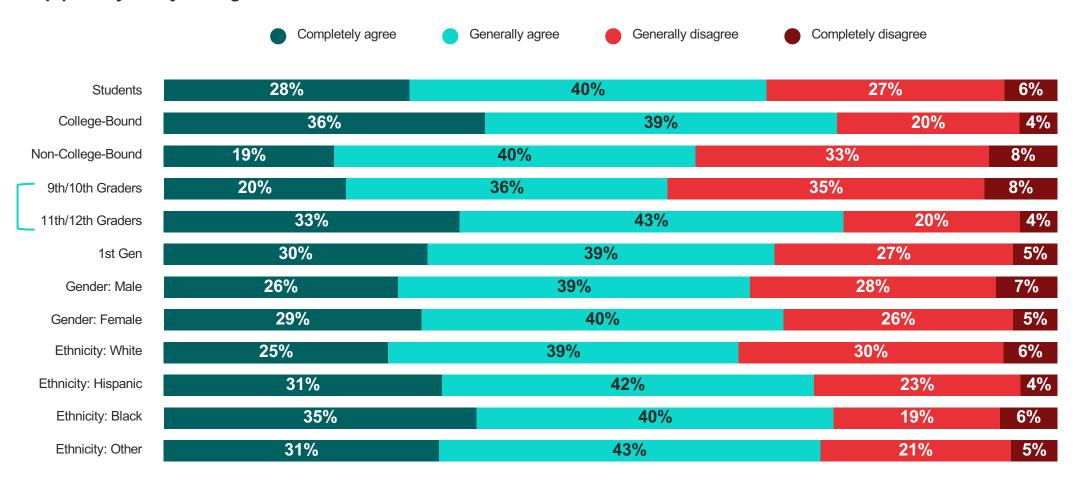
11th/12th graders (61%) are more likely than 9th/10th graders (53%) to say they *know exactly* what they want to do after high school.

How much do you agree or disagree with the following statements about your plans after school? *I know exactly what I want to do after high school*



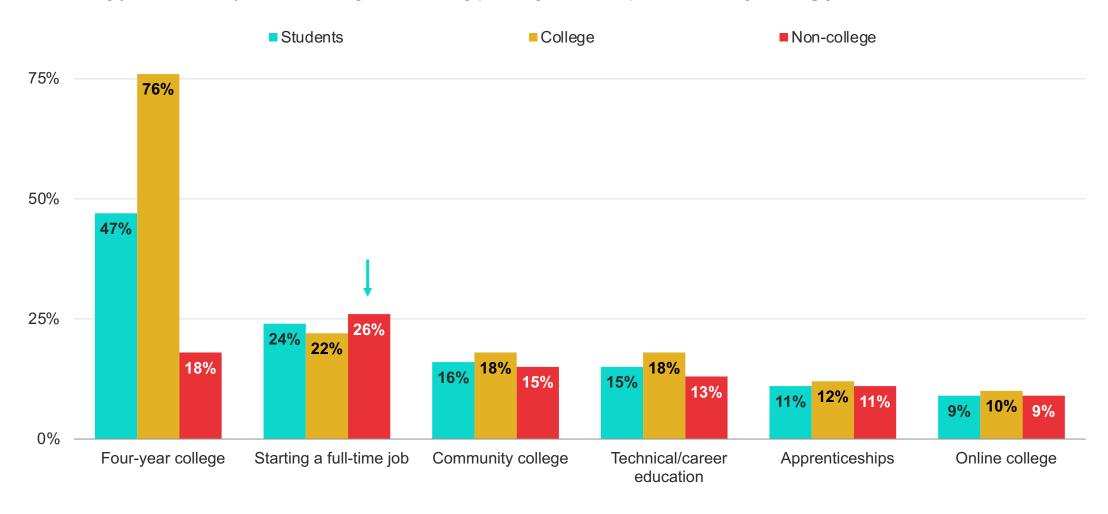
11th/12th graders (76%) are more likely than 9th/10th graders (56%) to *agree* their *post-high* school plans are a top priority in their life right now.

How much do you agree or disagree with the following statements about your plans after school? *My post-high school plans are a top priority in my life right now*



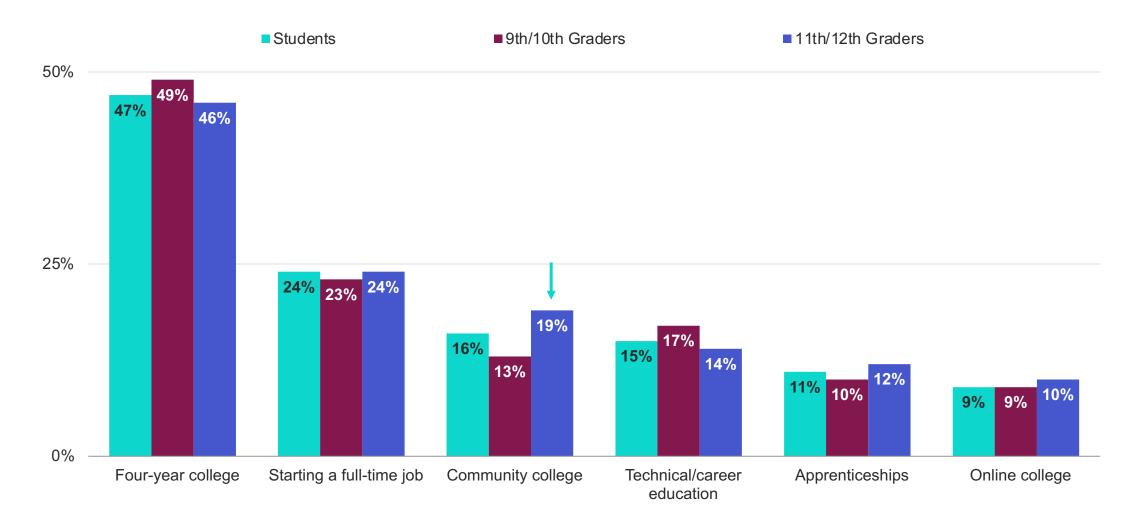
Non-college-bound students are most likely to say they are *very strongly* considering *starting a full-time job* (26%) post-high school, although unlikely to say they are *very strongly* considering any option.

How strongly, if at all, are you considering the following post-high school options? % Very Strongly



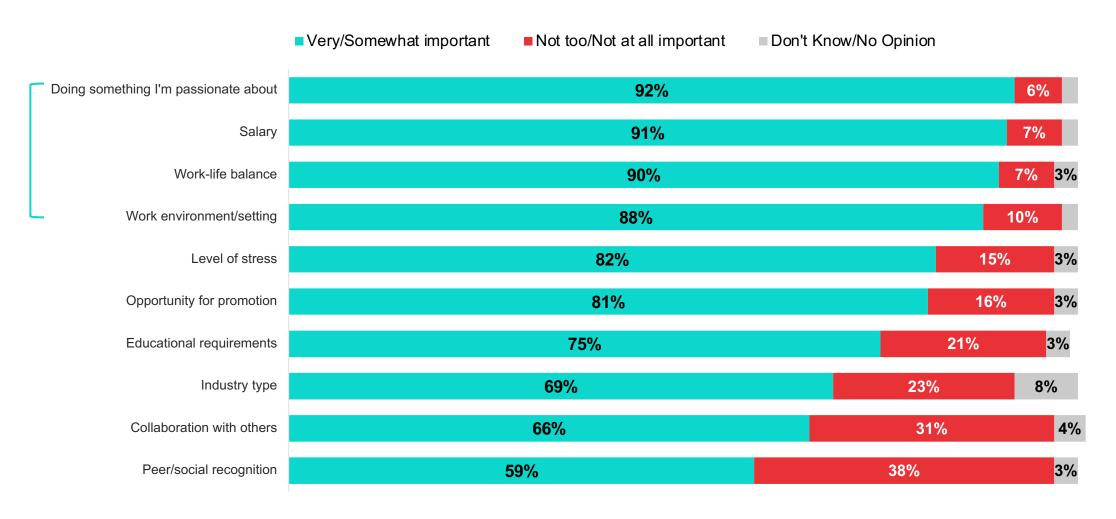
Close shares of younger and older students are *very strongly* considering all tested options, although 11th/12th graders are more likely than 9th/10th graders to *very strongly* consider *community college*.

How strongly, if at all, are you considering the following post-high school options? % Very Strongly



The most *important* career aspects to students are *doing something they're passionate about* (92%), salary (91%), work-life balance (90%), and work environment/setting (88%).

How important are each of the following career aspects as you consider your post-high school plans?



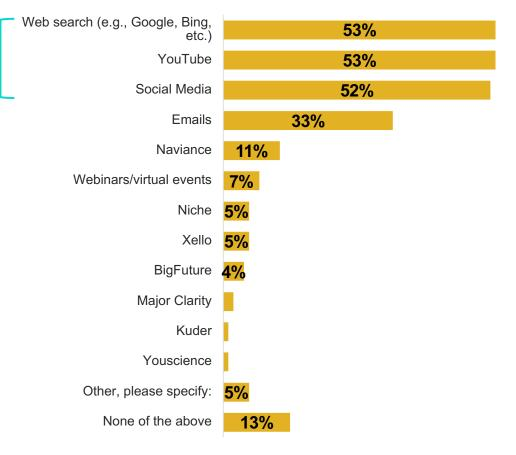
Students who have already begun exploring their career paths are most likely to have received career planning information from *parents*, *teachers*, and *friends*. The most common channels students have used to explore their careers are *web search*, *YouTube*, and *social media*.

AMONG STUDENTS WHO HAVE EXPLORED CAREER PATHS A LOT/SOME [N=994]

WHO have you received information from?

Parents 70% Teachers 62% 54% Friends Relatives 47% Counselors 38% **Education organizations** 22% Mentors 20% Celebrities/Influencers 14% **Employers** Government/US Department of Education Other, please specify: None of the above

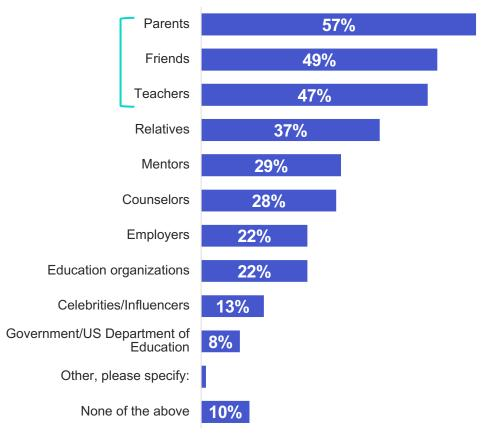
HOW have you received information?

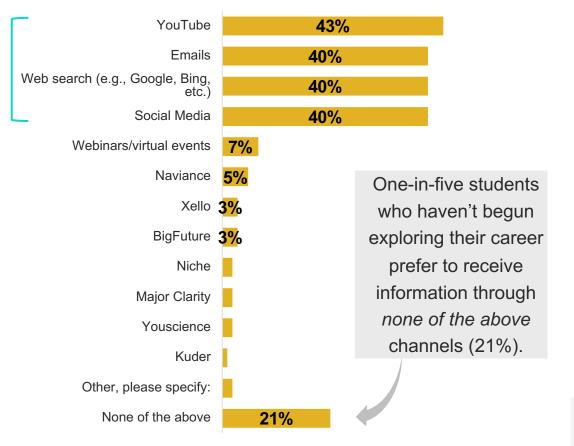


Students who haven't begun exploring career paths are most likely to prefer receiving information from their parents, friends, or teachers, and via channels like YouTube, emails, web search, and social media.

AMONG STUDENTS WHO HAVE EXPLORED CAREER PATHS NOT MUCH/NOT AT ALL [N=213]

WHO would you prefer to receive information from? HOW would you prefer to receive information?

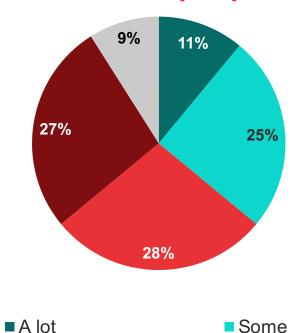




About two-fifths of non-college-bound students have heard *a lot/some* (36%) about CTE courses. A third say their school offers CTE courses (34%), and among those students, half have taken CTE courses (51%).

Heard About CTE Courses

% NON-COLLEGE [N=601]

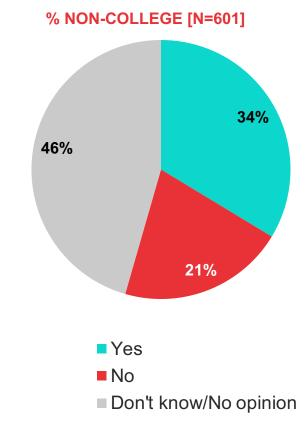


■ Nothing at all

■ Not much

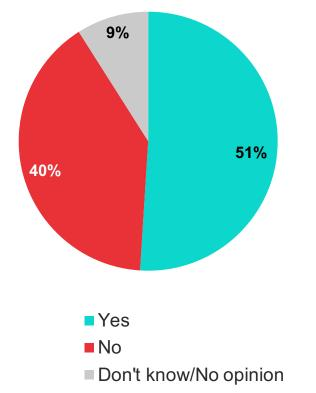
■ Don't know/No opinion

School Offers CTE Courses



Taken/Currently Taking CTE Courses

% NON-COLLEGE AT SCHOOL WITH CTE [N=203]



ACADEMIC RESEARCH FUNDING

METHODOLOGY





RESEARCH OBJECTIVE

The research conducted by Morning Consult on behalf of The College Board seeks to understand what students are currently thinking about their future careers and their plans to get there, particularly for students interested in pursuing paths besides four-year college. Results of the study will direct internal product planning and messaging strategies.

METHODOLOGY STATEMENT

These polls were conducted between August 16-30, 2022 among a sample of 1,207 high school students ages 14-18. The interviews were conducted online. Results from the full survey have a margin of error of plus or minus 3 percentage points.

STUDENT SURVEY DEMOGRAPHIC DEFINITIONS

| DEMOGRAPHIC | WEIGHTED (N) | % | DEFINITION |
|--|--------------|---|--|
| Students | 1,207 | 100% | High school students ages 14-18 in grades 9-12 |
| College-bound | 606 | 50% | Students who are very likely they will attend four-year college immediately after high school |
| Non-college-bound | 100 601 70% | | Students who are somewhat likely or very/somewhat unlikely to attend four-year-college immediately after high school |
| 9 th /10 th Graders | 529 | 44% | Students in 9 th or 10 th grade (Freshman and Sophomore) |
| 11 th /12 th Graders | 678 | 56% | Students in 11th or 12th grade (Junior or Senior) |
| College 9 th /10 th Graders | 275 | 23% | College-bound students in 9 th /10 th grade (Freshman and Sophomore) |
| Non-college 9 th /10 th Graders | 332 | 27% | Non-college-bound students in 9 th /10 th grade (Freshman and Sophomore) |
| College 11 th /12 th Graders | 255 | 21% | College-bound students in 11th/12th grade (Junior or Senior) |
| Non-college 11 th /12 th Graders | 346 | 29% | Non-college-bound students in 11 th /12 th grade (Junior or Senior) |
| 1 st Gen | 713 | 59% | Students with no parent/guardian who has completed a four-year college degree |
| Gender: Male | 614 | 51% | Male students |
| Gender: Female | 593 | 49% | Female students |
| Ethnicity: White | 820 | 68% White students (includes Hispanic and non-Hispanic) | |
| Ethnicity: Black | | | Black students (includes Hispanic and non-Hispanic) |
| Ethnicity: Other | | | Students of another race or ethnicity (includes Hispanic and non-Hispanic) |
| Ethnicity: Hispanic | 295 | 24% | Hispanic students (of any race) |

OPEN-ENDED ANALYSIS APPROACH

1

PREPROCESS

Leverage Natural
Language Processing
(NLP) techniques to
standardize
responses

2

ENRICH

Enrich our understanding of each response via artificial neural networks trained on massive quantities of text data

3

ANALYZE

Apply an NLP
technique called Term
Frequency-Inverse
Document Frequency
(TF-IDF) to compare
and analyze
documents

4

SYNTHESIZE

Cluster responses into coherent, distinct narratives by conducting unsupervised machine learning modeling

ACADEMIC RESEARCH FUNDING

APPENDIX



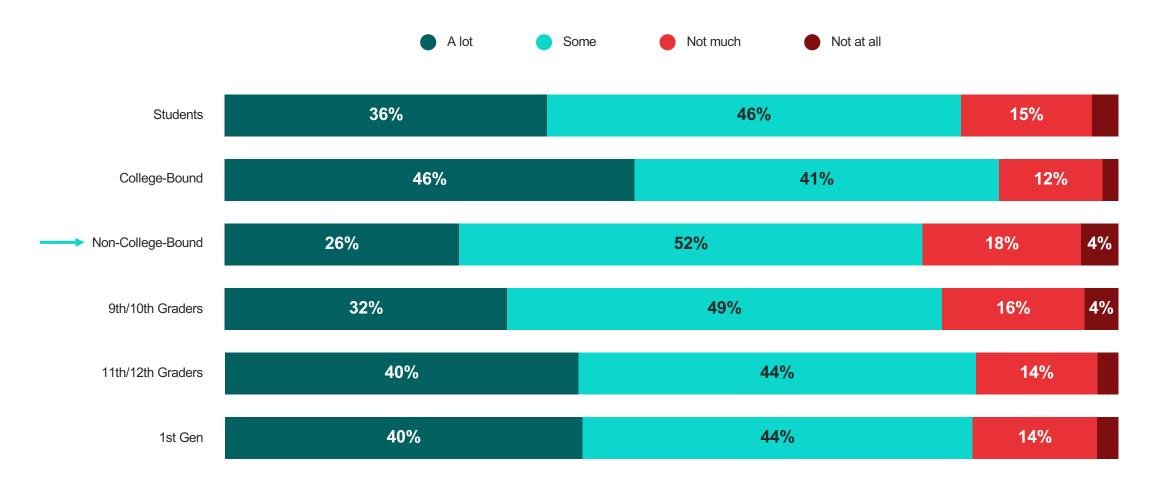


CAREER AND TECHNICAL EDUCATION (CTE)



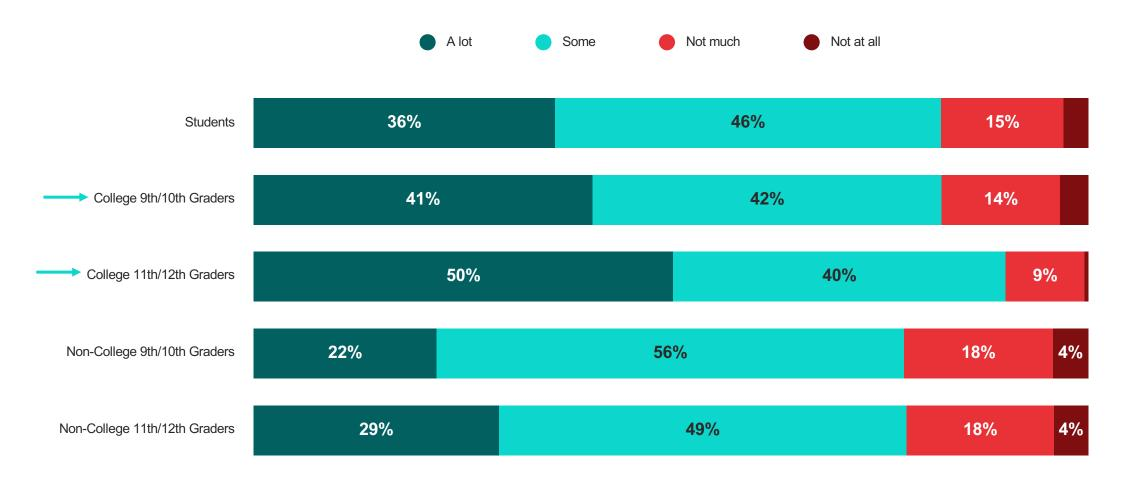
Three-quarters of non-college-bound students say they *have begun* exploring future career paths they could take post-high school (78%), although just 26% say they have done this *a lot*.

How much, if at all, have you begun exploring future career paths you could take post-high school?



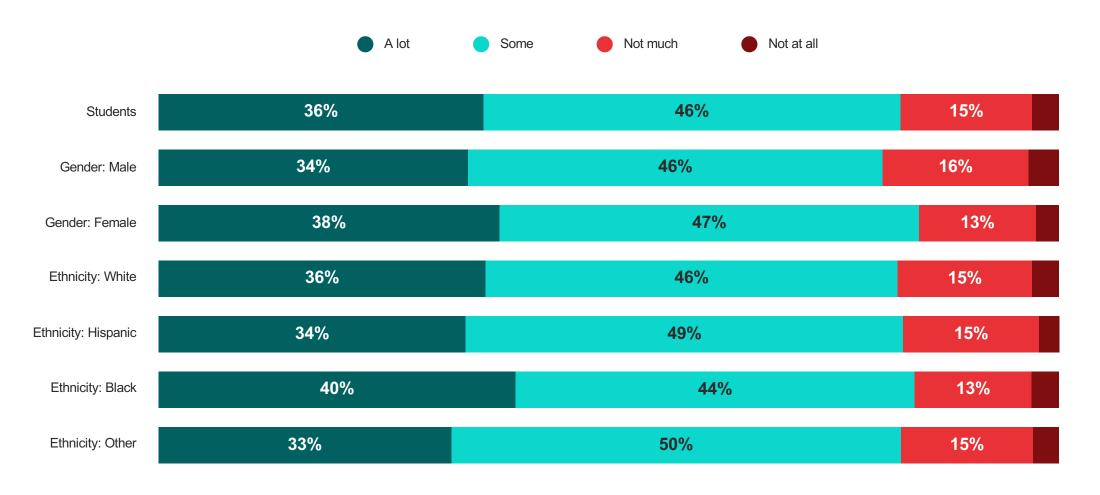
Half of college-bound $11^{th}/12^{th}$ graders (50%) and 41% of college-bound $9^{th}/10^{th}$ graders have begun exploring future career paths *a lot*.

How much, if at all, have you begun exploring future career paths you could take post-high school?



Strong majorities of students across all gender and race/ethnicity groups say they have explored future paths they could take after high school *a lot/some*.

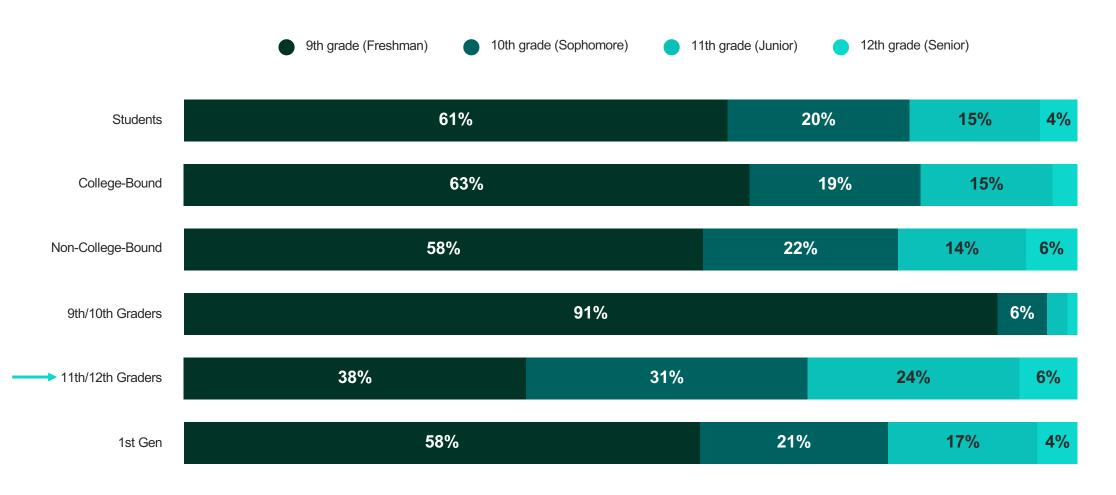
How much, if at all, have you begun exploring future career paths you could take post-high school?





About a third of $11^{th}/12^{th}$ graders say they began exploring future career paths in 9^{th} (38%) or 10^{th} (31%) grade.

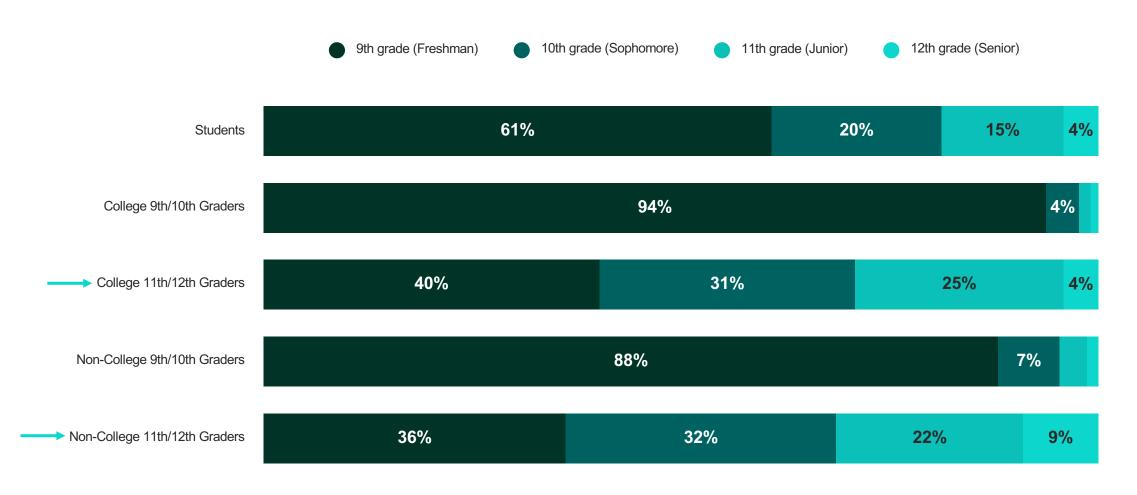
What grade did you begin exploring future career paths you could take post-high school?





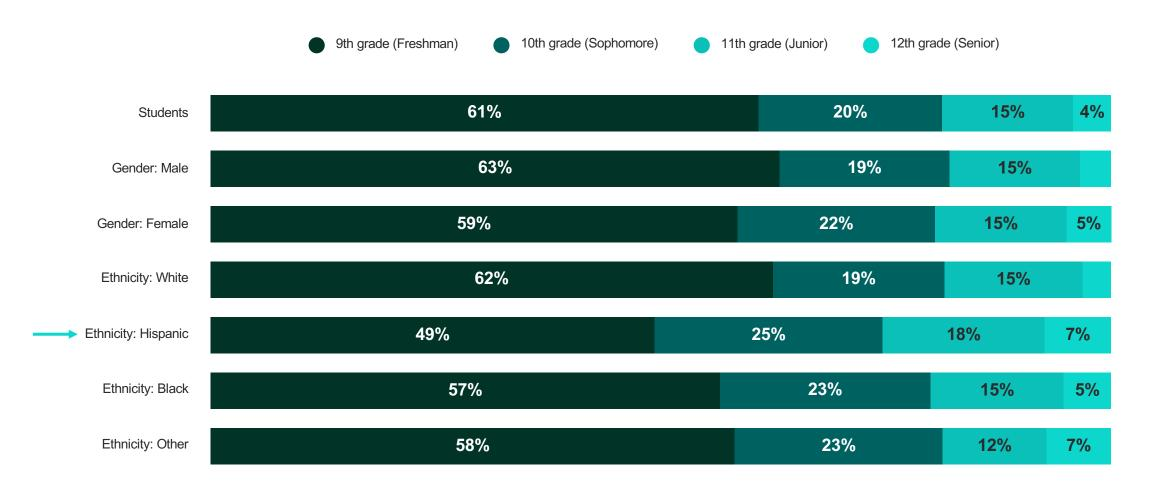
College-bound and non-college-bound students are about equally likely to have begun exploring future career paths across each of the four grade levels.

What grade did you begin exploring future career paths you could take post-high school?



Hispanic students are less likely than students of other racial and ethnic groups to say they began exploring future career paths in 9^{th} grade (49%).

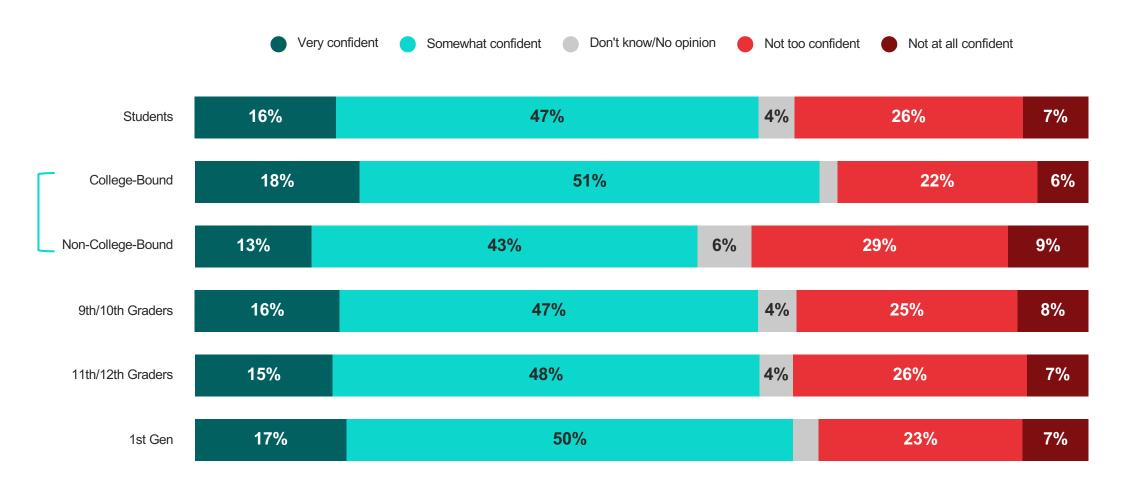
What grade did you begin exploring future career paths you could take post-high school?





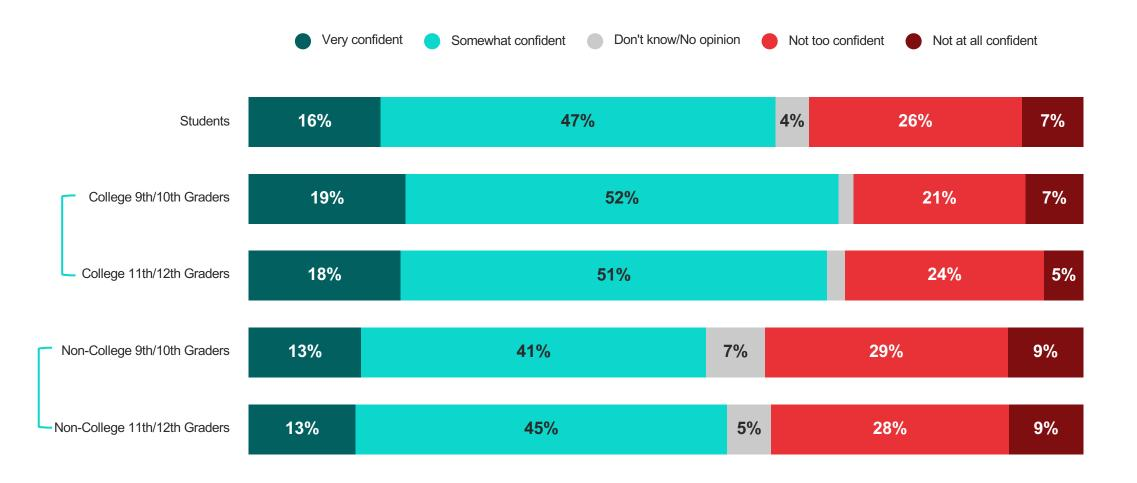
College-bound students (69%) are more likely than non-college-bound students (56%) to be *confident* that they know the steps they need to take to transition into a career.

How confident are you, if at all, that you know the steps you need to take to transition into a career?





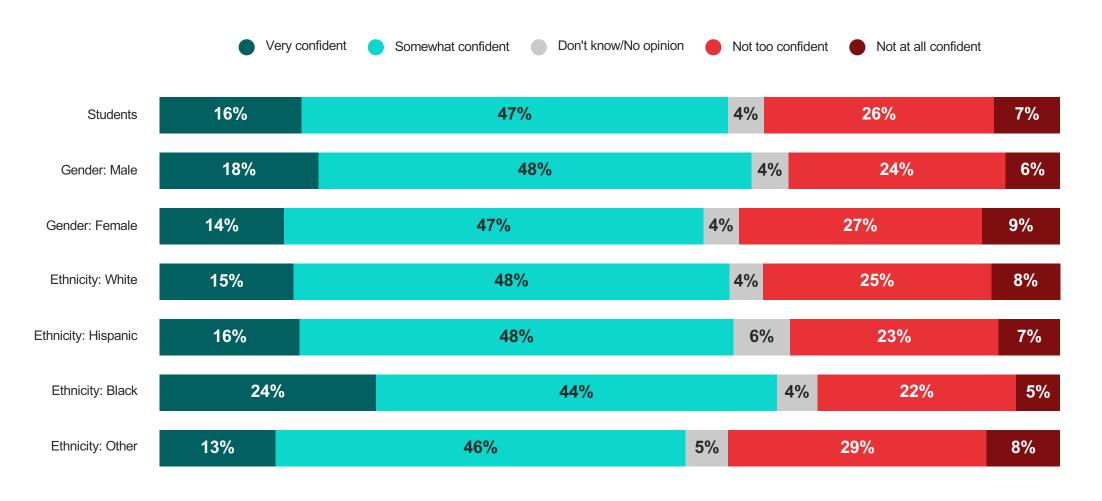
College-bound students across all grades are more likely than non-college-bound students across all grades to feel *confident* that they know the steps needed to transition to a career. How confident are you, if at all, that you know the steps you need to take to transition into a career?





About two-thirds of students are *confident* (63%) that they know the steps they need to take to transition into a career, with no significant differences in opinion by gender or race/ethnicity.

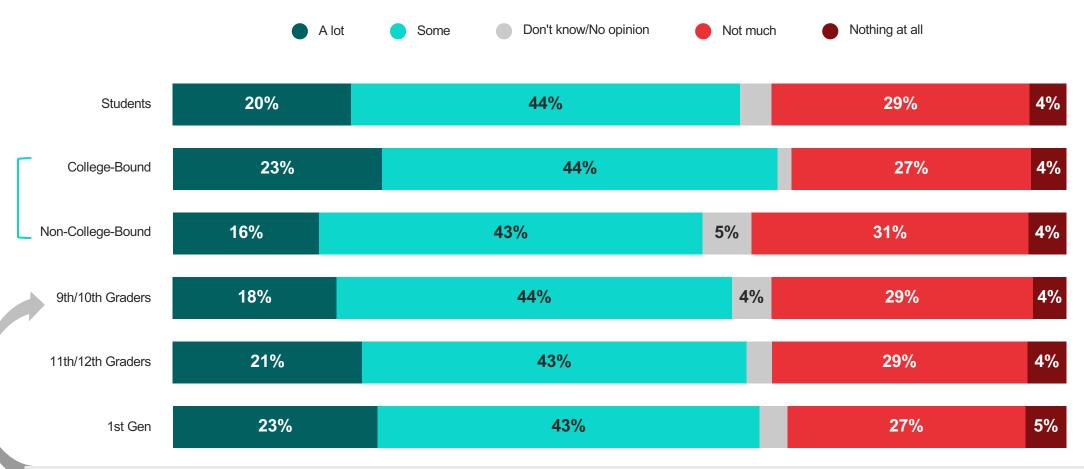
How confident are you, if at all, that you know the steps you need to take to transition into a career?





Non-college-bound students (59%) are less likely than college-bound students (67%) to have heard *a lot or some* about post-high school options besides four-year college.

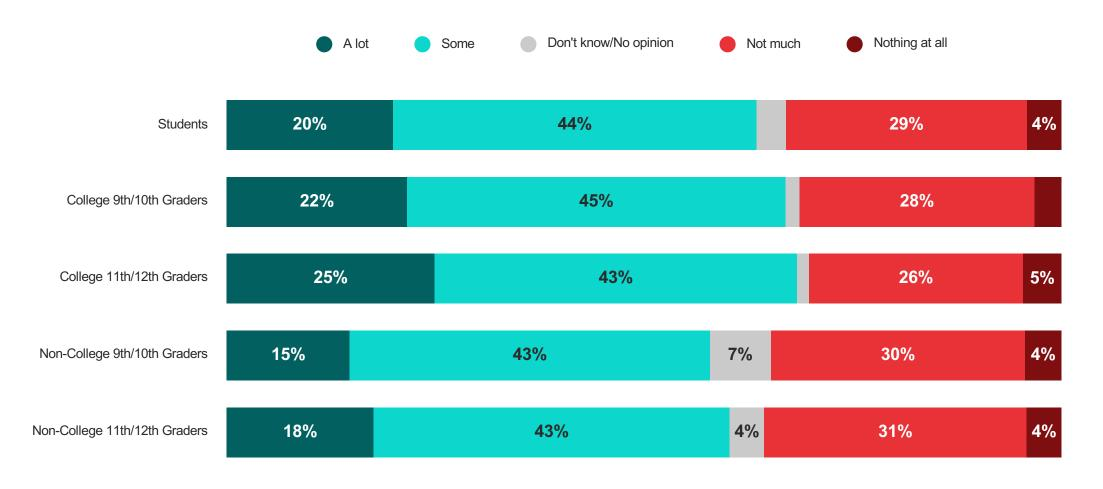
How much have you heard about post-high school options besides attending a four-year college?



9th/10th graders (62%) are about equally likely as 11th/12th graders (64%) to have heard *a lot or some* about non-college options.

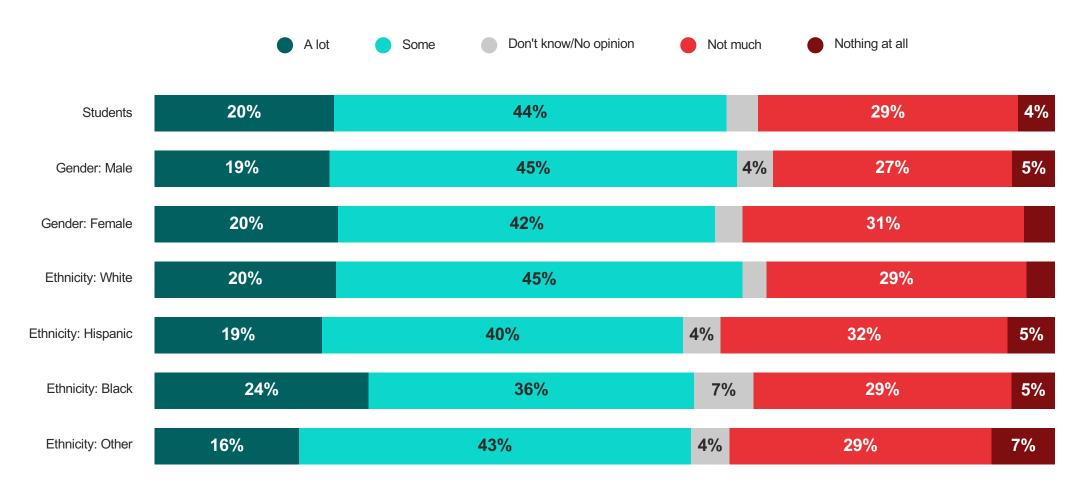
College-bound and non-college-bound students across grade levels do not vary significantly in how much they have heard about post-high school options besides four-year college.

How much have you heard about post-high school options besides attending a four-year college?



There are no significant differences in opinion across gender and race/ethnicity groups in the amount students have heard about post-high school options besides four-year college.

How much have you heard about post-high school options besides attending a four-year college?



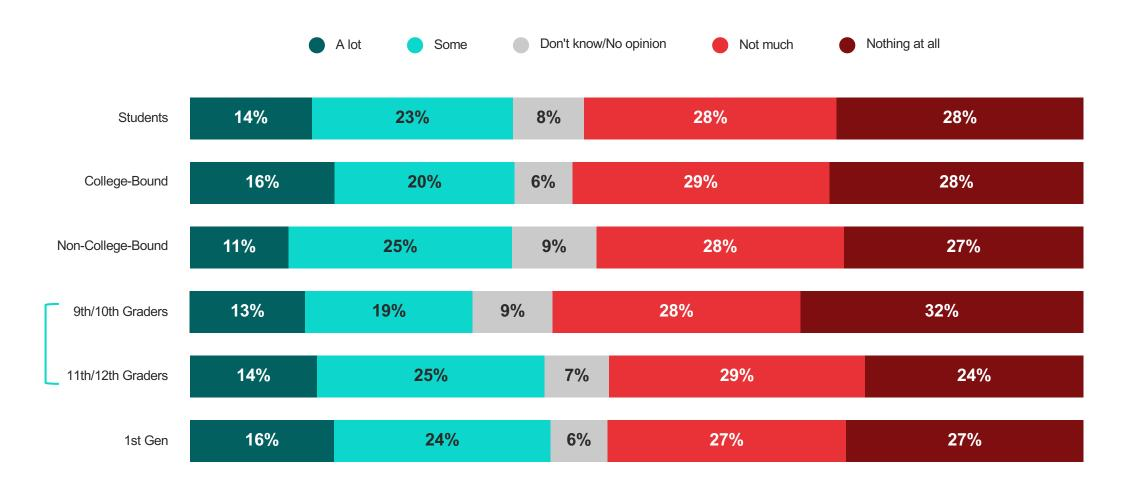


CAREER AND TECHNICAL EDUCATION (CTE)



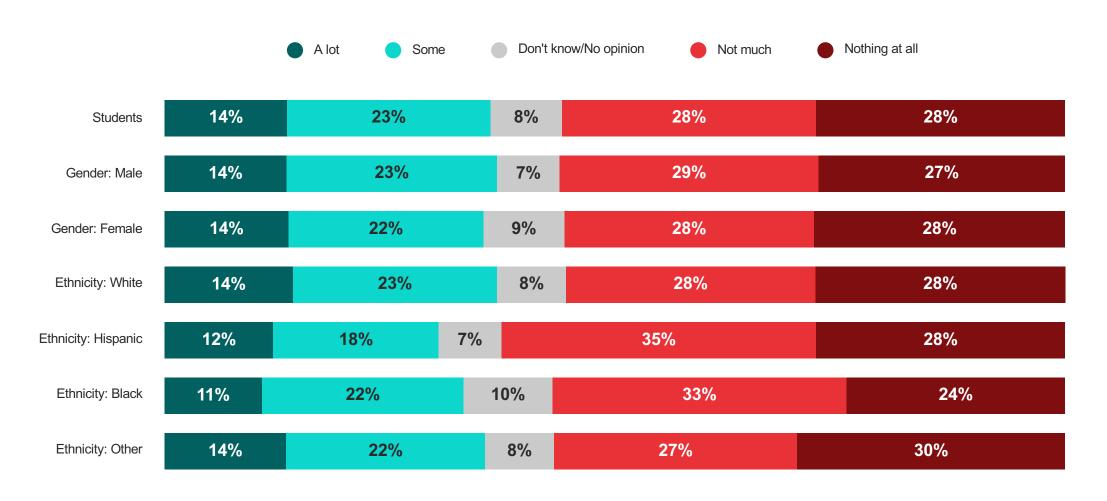


A third of 9th/10th grade students have heard *a lot/some* (32%) about CTE courses, compared to 39% of 11th/12th graders who have heard *a lot/some* about CTE courses. How much have you heard about Career and Technical Education (CTE) courses?



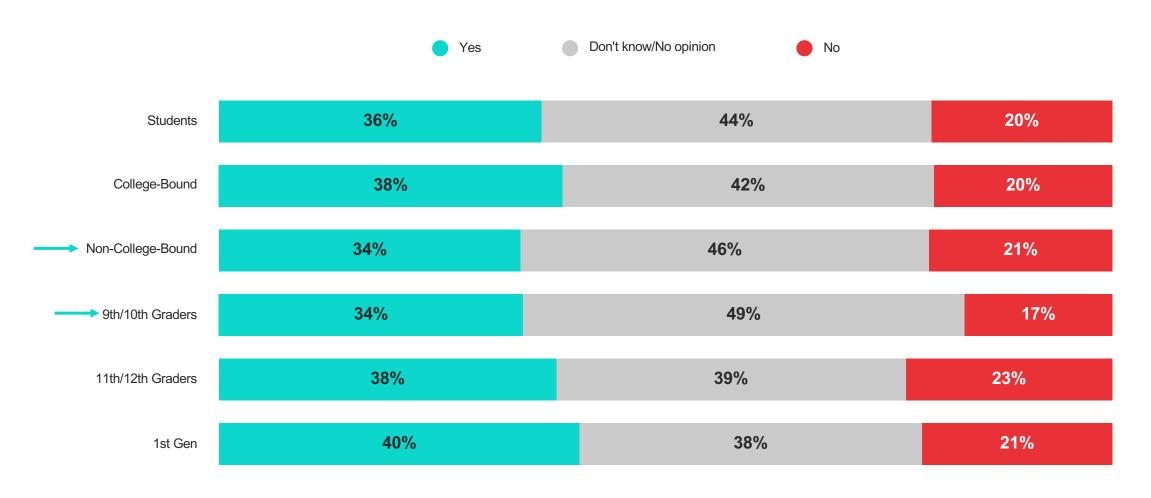
There are no significant differences among students by gender or race in the amount students have heard about CTE courses.

How much have you heard about Career and Technical Education (CTE) courses?



About half of non-college-bound students (46%) and 9th/10th graders (49%) *don't know* if their school offers CTE courses.

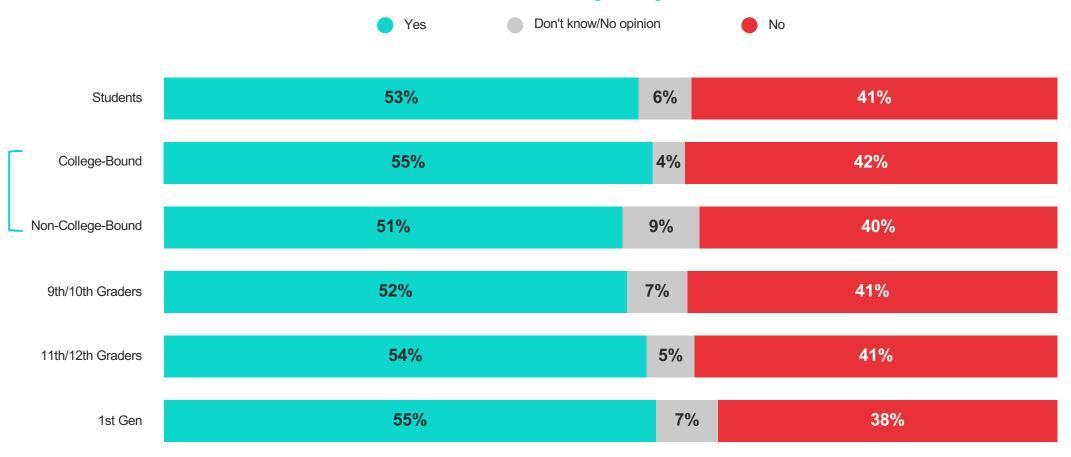
Does your school offer Career and Technical Education (CTE) courses?



About half of college-bound (55%) and non-college-bound (51%) students have taken/are currently taking CTE courses.

Have you taken or are you taking Career and Technical (CTE) courses?

AMONG STUDENTS WHOSE SCHOOL OFFERS CTE COURSES [N=436]



Students are most likely to say they have taken *STEM-focused* CTE classes in high school. In which of the following clusters have you taken any career-focused classes while in high school? Please select all that apply. **SELECTED**

AMONG STUDENTS WHO HAVE TAKEN/ARE CURRENTLY TAKING CTE COURSES [N=232]

| | Students | College- Bound | Non-College- Bound | 9th/10th Graders | 11th/12th Graders | 1st Gen |
|---|----------|-------------------|-----------------------|---------------------|----------------------|------------|
| Science, Technology, Engineering, & Math | 40% | 40% | 41% | 39% | 41% | 39% |
| Health Science | 23% | 26% | 18% | 19% | 25% | 15% |
| Agriculture, Food, & Natural Resources | 20% | 22% | 17% | 21% | 19% | 23% |
| Arts, A/V Technology, & Communications | 19% | 17% | 20% | 20% | 18% | 18% |
| Business Management & Administration | 19% | 17% | 22% | 16% | 21% | 22% |
| Finance | 18% | 18% | 17% | 11% | 22% | 15% |
| Marketing | 14% | 15% | 14% | 10% | 17% | 14% |
| Information Technology | 13% | 12% | 16% | 13% | 13% | 16% |
| Education & Training | 12% | 13% | 12% | 10% | 14% | 13% |
| Human Services | 12% | 13% | 11% | 10% | 14% | 12% |
| Architecture & Construction | 8% | 8% | 8% | 8% | 8% | 6% |
| Law, Public Safety, Corrections, & Security | 8% | 8% | 7% | 4% | 10% | 7% |
| Manufacturing | 7% | 9% | 5% | 10% | 5% | 6% |
| Hospitality & Tourism | 6% | 5% | 7% | 8% | 4% | 5% |
| Government & Public Administration | 5% | 4% | 7% | 2% | 7% | 6% |
| Transportation, Distribution, & Logistics | 2% | 2% | 2% | 1% | 2% | 2% |
| None of the above | 7% | 7% | 6% | 9% | 5% | 7% |